COFACE ECONOMIC PUBLICATIONS

BAROMETER

COUNTRY AND SECTOR RISKS BAROMETER 2023 Country Risk Conference Special (Q4 2022)



From excessive pessimism to excessive optimism?

he year 2023 starts with good news, at least on the macroeconomic front. Thanks to an autumn and early winter that were abnormal from a climatic point of view - which is the least good news - Europe has avoided a recession that looked long promised. Efficiency gains in all sectors and the slowdown in activity did the rest, allowing energy prices to fall sharply and thus leading to a welcome slowdown in inflation. The prospect of a strong rebound in China in the second half of the year, albeit very uncertain, also raises hopes that the global economy will get out of its current

slump. This was enough for the financial markets to go wild, particularly in Europe: equities, bonds, credit, etc., all of which are now in the eyes of investors, who are rightly reassured by the fact that the worst-case scenario is now, for the time being, at bay.

While we fundamentally concur, we must be careful not to become complacent. The challenges facing the global economy last year remain relevant and the multidimensional crisis we are experiencing is not about to disappear: geopolitical fragmentation, the energy crisis, climate change, epidemic risks, etc. The transformation of the world is accelerating and generating risks, sometimes extreme, that are likely to derail the best-crafted scenarios and narratives.

In the short-term, the main risk lies in the continuity over time of the two main factors behind the current upswing in optimism. Given China's influence on commodity markets (oil and liquefied natural gas), reconciling the Chinese economic rebound with a concomitant, widespread and still immaculate fall in inflation seems relatively illusory. This is all the more true given that core inflation is decelerating only slightly or, in many countries, still rising. The expected pause at the turn of the summer in the monetary tightening process orchestrated by the main central banks could therefore only be ephemeral, as could the prevailing feeling of relief.

In this context, we have made few changes to our country (5 changes) and sector risk assessments (16 changes). In net terms, however, the trend remains towards downgrades (see page 16).



COFACE ECONOMIC PUBLICATIONS BAROMETER

COUNTRY AND SECTOR RISKS BAROMETER 2023 COUNTRY RISK CONFERENCE SPECIAL (Q42022)



IFRI's geopolitical viewpoint: a fragmented and unstable world

Despite his worn-out image and the hysteria of the national political debate, President Biden has started a real revolution in the country since 2021: his proactive industrial policy (Infrastructure Act, Inflation Reduction Act, Chips Act) signals the end of the liberal cycle started by Reagan 40 years ago, as well as a real turning point in the fight against climate change. However, the Europeans will have to obtain some easing of the IRA's protectionist measures. While a Manichean vision of the world allows it to support Ukraine and Taiwan against the Russian and Chinese regimes, the country's economic and financial intertwining with China complicates the administration's strategic calculations.

Although he is the undisputed leader of the Communist Party, Xi Jinping faces major economic and social challenges. The end of the «zero-COVID» policy and the reopening of the borders could be perceived as an opening. However, the hasty lifting of the draconian health measures introduced in 2020 could undermine public confidence in the Party, as well as that of foreign economic actors regarding China, which has become a risky market - all the more so as the new American measures to control semiconductor exports could weaken the Chinese innovation ecosystem. Moreover, the approach of Taiwan's presidential elections in January 2024 is unlikely to reduce Chinese military pressure in the Strait.

to the policy of the Central Bank and the circumvention of sanctions with the confirmed or suspected complicity of some countries such as Turkey and China. However, the European oil embargo and the price ceiling threaten budgetary stability. In Ukraine, the stabilised frontline despite the battles of Bakhmut and Soledar could be shaken by a new Russian offensive and peace negotiations are out of sight. The dispatch of increasingly

heavy weapons by the West generates risks of escalation. Unlikely in the short-term and by definition difficult to anticipate, a way out would be the departure, organised or forced, of Putin, who has been weakened in the eyes of the Russian elites by the errors of his strategy and the risks that the war poses for the country.

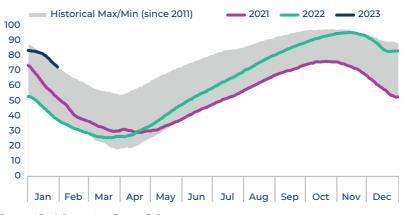
Regional competition continues in North Africa/ Middle East against the backdrop of the US withdrawal. The regimes of oil and gas producing countries are taking advantage of the rise in prices linked to the Ukraine war, to consolidate their position (Algeria, Egypt) and embark on the green transition (Saudi Arabia, United Arab Emirates, Qatar). Climate stress is intensifying, and with it food insecurity and social unrest. The post-Arab Spring wars remain unresolved (Libya, Yemen, Syria), while the Israeli-Palestinian conflict and the Algerian-Moroccan dispute over the Sahara resurface. The contestation in Iran adds to the instability. The new Israeli team is creating anxiety that the Abraham Accords alone cannot dissipate, while Turkey is seeking to maximise its geopolitical advantage.

One of the few sources of relief is the easing of tensions in the energy markets at the end of 2022, which were not reignited by the oil embargo and the price cap on Russia. The continuation of the lull will depend on the recovery of China, the number of nuclear power plants restarted in Japan, stability in the Strait of Hormuz, and decisively, the weather. No matter what happens, Europe will have to continue saving energy.

The Russian economy is surviving thanks **Recession retreats, stagflation** takes hold

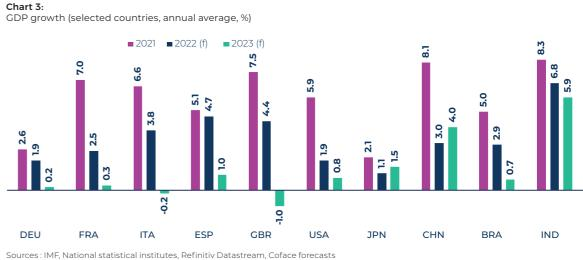
After starting off under the worst possible auspices with Russia's invasion of Ukraine and soaring commodity prices, the year 2022 ultimately ended on a positive economic, or rather meteorological, note. While, as mentioned in our previous Barometer¹, the extent of the energy crisis was largely dependent on the severity of autumn

Chart 1: EU27 and UK: Gas stock filling rate (% of total storage capacity)



Sources : Gas Infrastructure Europe, Coface





Publications/Publications/A-cold-chill-on-the-global-economy-Barometer-Q3-2022

1 Coface Barometer: A cold chill on the global economy. 12 October 2022. URL: https://www.coface.com/News-2 https://climate.copernicus.eu/2022-saw-record-temperatures-europe-and-across-world

02

COUNTRY AND SECTOR RISKS BAROMETER 2023 COUNTRY RISK CONFERENCE SPECIAL (Q4 2022)

03

and winter in Europe, October was the mildest month on record², and November, December and the first half of January recorded temperatures above the average of the last thirty years. Consequently, and thanks to a remarkable filling rate at the beginning of the period - achieved by paying a high price for LNG (liquefied natural gas) imports - European countries had very high gas reserves at the end of January (Chart 1), allowing to ward off the spectre of forced gas rationing in Europe this winter.

As a result, the European economies should avoid the worst-case scenario, and we have left our global growth forecast for 2023 unchanged at 1.9%, a marked slowdown from 2022 (Chart 2). Given the confirmation of our scenario of stagflation in the advanced economies and the overall resilience of the emerging economies, we revised our growth forecasts for all major economies only by a small margin (Chart 3).

This continuity is also reflected in our assessments, with only 3 countries and 10 sectors downgraded this quarter, after 95 cumulatively³ in June 2022 and over 50 in October. Meanwhile, we have also upgraded two country assessments, India and Burundi, and six

COFACE ECONOMIC PUBLICATIONS

BAROMETER

COUNTRY AND SECTOR RISKS BAROMETER 2023 COUNTRY RISK CONFERENCE SPECIAL (Q4 2022)



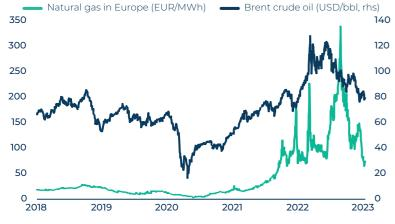
04

sector assessments, mainly in the automotive industry (Middle East, Mexico, India), thanks to the (very) gradual easing of tensions in the supply chains.

Towards a (mechanical) decrease in inflation in the first half of 2023

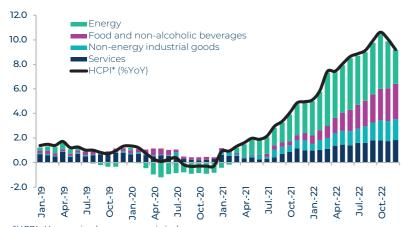
While fears of a looming global recession led to a sharp decline in commodity prices (metals, grains, oil) last summer, they have remained relatively stable since then, at levels significantly lower than in the first half of 2022 (Chart 4). Confirmation of the sharp slowdown in industrial activity at the end of 2022 and the headwinds that continued to slow the Chinese economy kept Brent crude oil prices at around USD 80 per barrel in December, compared with an average of USD 105 per barrel over the first six months of 2022. Concurrently, the easing of concerns about natural gas supply disruptions in Europe, combined with a sluggish Chinese economy, also led to a further drop in gas prices from mid-October. At EUR 64 per MWh (megawatt hour) on average in January 2023, they have returned to levels similar to those recorded before the onset of the war in Ukraine. While still three times higher than their average in 2018 and 2019, gas prices have thus been divided by two, if not three, compared with the rest of 2022.

Chart 4: Crude oil (Brent) and natural gas prices in Europe (for delivery in the following month)



Sources: Refinitiv Datastream, Coface

Chart 5



Contribution to annual inflation in the Eurozone (in percentage points)

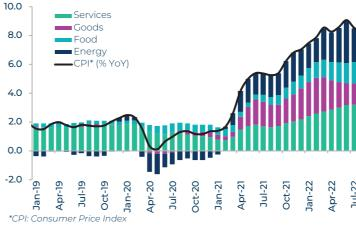
Sources: Eurostat, Coface

While the surge in energy prices was at the root of the spike in consumer prices in the advanced economies, their moderation led to a mechanical decline in inflation by the end of 2022. This is particularly true in the Eurozone, where the acceleration in inflation at the end of 2021 was initially attributable exclusively to energy prices. Conversely, in November and December 2022, the decline in inflation was mainly due to a smaller contribution from energy **(Chart 5).** Meanwhile, core inflation (excluding energy and fresh food) continued to rise (5.2% year-on-year in December 2022, after 5% in October and November).

Inflation seems to have peaked in the Eurozone, and certainly has in the United States, where prices have slowed steadily since June (when inflation reached 9.1%) to 6.5% in December. While the moderation in commodity prices has also contributed to the fall in inflation, it is also attributable to the lower contribution of goods **(Chart 6).** These goods⁴, whose contribution was zero or slightly negative before the COVID-19 pandemic, were the source of inflationary pressures in the second quarter of 2021 due to massive consumer support measures, in a context of supply difficulties.

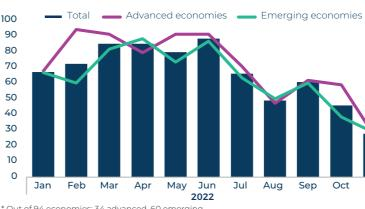
The slowdown in inflation recorded at the end of 2022 in both advanced and emerging





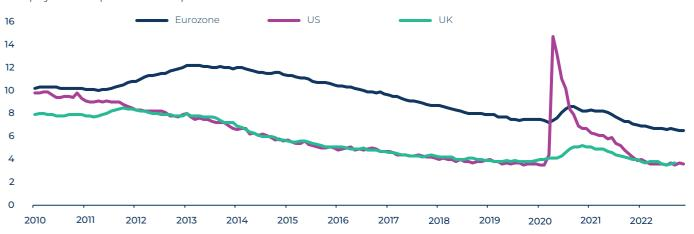
Sources : Bureau of Labor Statistics, Refinitiv Datastream, Coface





* Out of 94 economies: 34 advanced, 60 emerging Sources: National statistical institutes, IMF, World Bank, Coface

Chart 8: Unemployment rate (% of labour force)



Sources: Refinitiv Datastream, Coface

4 Durable goods in particula

COUNTRY AND SECTOR RISKS BAROMETER 2023 COUNTRY RISK CONFERENCE SPECIAL (Q4 2022)

countries **(Chart 7)** should therefore continue in the first half of 2023 simply due to base effects, insofar as commodity prices will remain below the levels recorded the previous year.

Against this backdrop of relative resistance in activity, labour markets continue to show resilience, with unemployment levels still historically low **(Chart 8).** Despite the observed slowdown, the unemployment rate has even continued to decline in the closing months of 2022 in the Eurozone, while remaining at its lowest level for over 50 years in the US (3.5%), and has risen only slightly (from 3.5% to 3.7%) in the UK. This resilience could continue in the first part of 2023, as companies, having faced historically high recruitment difficulties in 2022, may be tempted to keep their employees in spite of sluggish demand, while waiting for activity to pick up.

Towards a rebound in the second semester?

While the worst-case scenario, particularly in Europe, has been avoided in the short-term, the outlook for the global economy remains bleak for 2023, in an environment that remains both risky and uncertain. The main source of concern is obviously the inflation trajectory, since it will condition part of the economic







FEBRUARY 2023

^{*}HCPI : Harmonised consumer prix index





Box 1:

CHINA - TOWARDS A FAREWELL TO THE ZERO-COVID POLICY?

Following the 20th Congress of the Communist Party of China (CPC) in October, China took a first concrete step towards easing its «zero-COVID» strategy on 11 November 2022, by announcing 20 measures. The announcement also warned against using a «one-size-fits-all approach and excessive policy measures» in the containment response to COVID-19. About a month later, on 7 December 2022, the authorities took an additional step towards reopening by announcing 10 new measures that paved the way for a general relaxation of the zero-COVID policy. Three weeks later, the National Health Commission (NHC) notified that the COVID-19 risk management level was being scaled down, emphasising the prevention of severe cases rather than the prevention of infections. Finally, on 6 January 2023, the NHC published the 10th edition of its protocol for the diagnosis and treatment of COVID-19, endorsing this change in approach.

China's reopening was sooner and faster than expected, which gives hope that the expected recovery of Chinese economic activity will positively impact the global economy. While a first peak of new infections was reached in mid-January, a second peak is expected in March in rural areas. The reopening should have a positive but gradual impact on consumption, as the COVID-19 restrictions are not the only reason for the moderation in consumer spending. Indeed, disposable income is slow to recover, savings levels remain high (40.3% of GDP in Q3 2022), and net wealth is declining. Moreover, the still high unemployment rate will continue to weigh on consumption. Finally, the level of household debt should also be considered: it has doubled compared with the previous decade (62% of GDP in 2022 compared with 30% in 2012), limiting the possibilities of consumption by leverage.

scenario, in all developed countries and more particularly in Europe. While a disinflationary trend seems to be underway, a crucial question remains: where will inflation land (and, incidentally, over what horizon)? While the ideal scenario of a permanent return to according to various estimates (Russian the 2% target set by the main central banks authorities, OPEC, International Energy in the advanced economies cannot be totally Agency, etc.), Russian crude oil production ruled out, the possibility of inflation stabilising at a higher level is looming. The disinflation expected in the first part of the year could be interrupted before it reaches the levels Simultaneously, the Organisation of the targeted by the monetary authorities, and a resurgence of inflation in the second half of the year cannot be excluded. Although historical comparison has significant limitations, the relatively high floor for crude prices. After a example of the 1970s and 1980s in the US at least provides a warning. After an initial peak of 12.2% in November 1974, inflation receded, in the US, OPEC+ appears to be in a position briefly falling below 5% two years later, before to exert pricing power again. Caution on surging again to a post-war high of 14.8% in March 1980, following the second oil shock (Chart 9). It is this risk that central banks are now seeking to avert, declaring their readiness to act vigorously and/or over time if necessary some basins (shale plays) and labour shortages (unlike in the 1970s).

In the current context, several factors could generate rising inflation. First, the outlook for energy prices suggests further inflationary pressures. With the constraints on oil and gas supply and logistics (exacerbated by the war in Ukraine) set to remain, energy prices could again support headline inflation, particularly in the "zero-COVID" strategy (see **Box 1**), could the second half of the year.

Russia largely spared the energy sector in order to avoid supply disruptions, the situation has changed somewhat. Since 5 December, the European Union has banned imports of crude also applies to imports of derived products, starting with diesel. Furthermore, these embargoes are supplemented by price-cap mechanisms that prohibit companies from the G7 countries⁵ and Australia from providing the services to transport Russian oil products by

sea above a specific ceiling (USD 60 per barrel in the case of crude oil). This mechanism aims to limit Russian revenues from oil sales to third countries, while preserving this crucial supply (about 12% of global production). Consequently, could be reduced by 5 to 15% (i.e. between 0.5 and 1.5 million barrels per day) in 2023.

Petroleum Exporting Countries and its allies (OPEC+), including Russia, is expected to maintain its production quotas, ensuring a decade during which the cartel's influence on oil markets suffered from the shale oil boom the part of US investors (notably the return to shareholder strategies), the drying up of financing flows (monetary conditions, ESG standards, etc.), the slowdown in productivity in are all factors that will lead to a modest increase in US production volumes over the coming years.

China's recovery, a source of uncertainty

China, where the authorities have ended add fuel to the inflationary fire. The easing of restrictions aimed at containing the While the first waves of EU sanctions against transmission of COVID-19 is an unexpected turnaround that should lead to a recovery in Chinese consumption. As the sudden reopening was accompanied by a surge in infections, the rebound should be gradual. oil by sea and, since 5 February, the exclusion Based on epidemic projections, normalisation of activity could start at the end of the first guarter of 2023. A firmer recovery is expected in the second half of the year, creating the perfect conditions for a new storm on the energy front and, hence, on inflation. Responsible for around 40% of the increase

COFACE ECONOMIC PUBLICATIONS BAROMETER



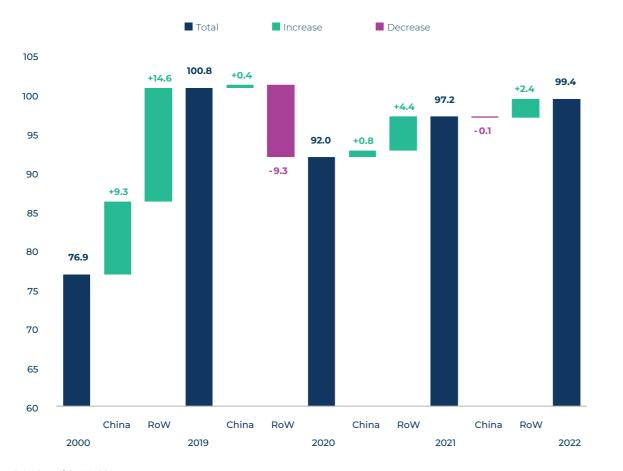
in marginal oil demand between 2000 and 2019 (Chart 10), a rapid normalisation in the second guarter would exacerbate the imbalance between supply and demand, propelling prices higher yet again.

These renewed price pressures would also affect gas. Last year, in a difficult economic environment, Chinese industry officials reported that total gas demand fell for the first time in 20 years, while LNG purchase volumes fell by around 20% after the peak in 2021 (Chart 11). This benefited European countries, allowing them to replenish their stocks and,

with the help of mild temperatures, avoid supply disruptions in the winter of 2022-2023. While pipeline flows from Russia to Europe are likely to remain at near zero, increased Chinese competition is likely to again drive up gas prices in European and Asian markets, with a significant risk of a global supply shortfall. Indeed, the new liquefaction capacities coming on stream in 2023 (Gulf of Mexico in particular) will not be able to fully meet the increase in global demand, especially if China were to rebound more vigorously than currently anticipated, despite the efficiency gains observed, the increase in the share of nuclear

Chart 10:

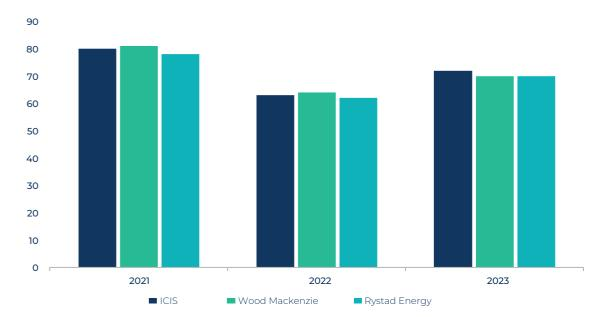
Contribution of China to the evolution of world oil consumption between 2000 and 2022 Millions of barrels per day



RoW: Rest of the World

Sources: Energy Information Administration, Refinitiv Datastream, Coface





Sources: ICIS, Wood Mackenzie, Rystad Energy, Reuters, Coface

power in the electricity mix of certain countries (Japan, South Korea, France for instance), etc. Additionally, the recovery of industry and the construction sector in China will affect the prices of other commodities, notably base metals.

Central banks' dilemma intensifies

While the reopening of the Chinese economy will be positive for global growth, it will also carry upside risks for inflation. Furthermore, the persistent threat of COVID-19 will need to be monitored. New waves of infections and/or future containment measures could once again prove problematic for global supply chains, sustaining inflationary pressures on goods.

However, the inflation outlook in 2023 is likely to be driven mainly by the evolution of services prices. Although they initially contributed little to the rise in inflation in the advanced economies, their importance has grown over the months (Charts 5 & 6). This trend, which is

particularly visible in the United States, reflects the generalization of inflationary pressures. The rebalancing of demand from goods to services that began in 2022 should continue in 2023, thereby keeping inflation high. Given their weight in the consumption basket in advanced countries⁶, if services inflation stabilises at a level higher than those prevailing before 2020, core inflation will necessarily remain high.

In addition to the rebalancing of consumption, such a scenario could occur if a price-wage loop takes hold. For companies, labour costs are a decisive factor in the cost structure, particularly in services. In the US, although their growth rate seems to have slowed somewhat in recent months, wages are rising faster than before the pandemic. The same is true of the UK, where wages could continue to expand considerably in 2023. The minimum hourly wage will be raised by around 10% on 1 April 2023 and the many social movements, particularly in the public services, could lead to a more widespread increase. In the

09

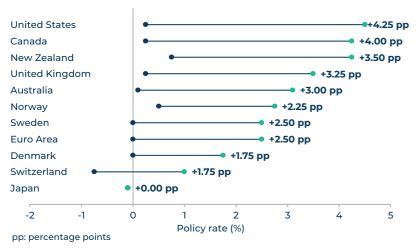


rest of Europe, nominal wage growth was somewhat more sluggish (see **Box 2**), but has recently accelerated, fuelling concerns among monetary authorities. Several countries, such as Germany and the Netherlands, have already increased their minimum wages.

Therefore, these risks should justify the continuation of a cautious stance by monetary authorities throughout the year. In 2022, the race against inflation was similar to a sprint, with major central banks hiking rates at a record pace in the span of 12 months (Chart **12).** In the first part of 2023, as inflation declines, they are expected to slow down. The US Federal Reserve (Fed), the European Central Bank (ECB) and the Bank of England, for example, downshifted with 50 basis point (bp) hikes in December, and are expected to further slow rate hikes in 2023. The ECB and the Bank of England raised their key rates by another 50 bp on 2 February. For its part, at its first meeting of the year, the Fed delivered a 25 bp hike, suggesting that its current monetary







Sources: National central banks, Refinitiv Datastream, Coface

tightening cycle may soon be coming to an end. As the effects of monetary policy changes are not immediate, the authorities may pause from next spring. Nevertheless, this will mean that interest rates will remain at restrictive levels

Uncertainty and risks to the inflation outlook make the direction of monetary policy much more unpredictable in the second half of the year. Markets, anticipating a significant economic slowdown, have started to bet on rate cuts by the Fed and, to a lesser extent, the ECB before the end of the year. However, if inflation were to stabilise above their targets, rate cuts would not be on the agenda, according to their latest communication. On the contrary, if inflation picks up again in the second semester, a new round of tightening cannot be ruled out. Such a scenario would have a negative and long-lasting impact on activity and employment. In the battle against inflation, the last rounds could prove to be the most difficult.

For emerging economies, some pockets of resilience, but risks are plenty

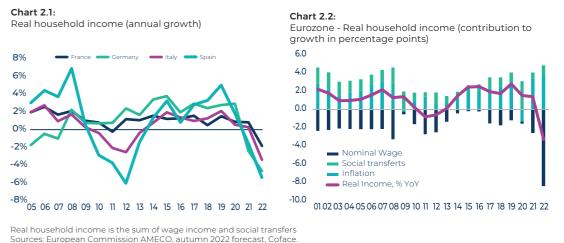
Beyond the advanced economies, inflation and tighter monetary conditions should also result in a slowdown in activity, albeit less pronounced in emerging and developing countries. After 3.5% in 2022, we expect GDP growth of 3.3% in 2023. This relative resilience, compared with the advanced economies, is due in particular to the two largest emerging economies, China and India. As mentioned above, the reopening of the Chinese economy will indeed allow it to rebound. While India's growth will slow from 6.8% to 5.9%, it is expected to build on the momentum of the second half of 2022 to remain robust, thanks to the resilience of its domestic market. This momentum, coupled with less downward pressure on the rupee, justifies our upgrading of the country from C to B.

Box 2:

2022

How does the 2021-2022 inflation wave compare with previous crisis periods in Europe? To draw this historical parallel, it is useful to look at the evolution of real household disposable income (Chart 2.1). In Spain and Italy, households become poorer at the same annualised rate in 2022 as in 2012 (-5.4% and -3.4%, respectively). German and French households, on the other hand, are experiencing impoverishment from which they had been spared overall in 2012 (-4.7% and -1.8%). During the Great Recession (2008-09) and the Eurozone Crisis (2010-12), the impoverishment of households was explained by the surge in unemployment. In 2022, unemployment was at an all-time low in the Eurozone (6.5%), but the rise in nominal wages, although historically high, was insufficient to compensate for soaring inflation (Chart 2.2). While transfer income had mitigated the impact of the crisis on real income during the Great Recession and the pandemic, the absence of an equivalent automatic stabiliser for inflation, despite the measures taken to protect vulnerable populations (such as the bonus sociali in Italy), limits the cushioning effect of transfers in the current context.

Thus, despite the resilience of activity, the loss of household purchasing power is greater than during previous crises. Moreover, with consumer confidence in free fall since February 2022, the resilience of consumption (+2.3% year-on-year in Q3 2022) can only be explained by the cushioning role of the savings accumulated during the pandemic, to the extent that when these surpluses deplete, a sudden drop in consumption cannot be ruled out. The loss of purchasing power could also worsen the social and political climate.



THE IMPOVERISHMENT OF THE EUROPEAN HOUSEHOLD IN 2021-



Commodity exporting countries, starting with energy, will benefit from still comfortable price levels. While prices will fall from their 2022 peaks, GDP growth will remain strong, at 3.8% in 2023 for the energy exporters of the Gulf Cooperation Council (GCC). Metal exporters year from increased demand in Chinese industry and construction. Growth in Africa is thus expected to remain stable at around 3.5%, similar to the years before the pandemic.

For many emerging markets, currency volatility and rising borrowing costs will increase the burden of public debt, which has reached record levels following the COVID-19 pandemic. Not only may this mixture raise concerns about the sustainability of sovereign debt, but it will limit the fiscal space of many governments. To mitigate the impact of rising food and energy prices on households and businesses, governments have implemented costly measures (subsidies, loans, trade measures, etc.), most of which will be difficult 49 in Q3 2022): downgrades are fewer and to sustain. As a result, inflation, particularly in countries where food and energy dominate the consumer basket, is likely to remain high.

As we signalled at the end of the third quarter of 2022, with governments struggling to respond to households' difficulties, political and social challenges are likely to 2023. This will be all the more the case as the electoral calendar for the next 12 months is full of important events in emerging and developing countries. At the end of February, President Muhammadu Buhari. Also on the African continent, the risk of public unrest will be high with elections in Libya, Zimbabwe and The second lesson is that some companies America, elections could be on the agenda as early as this year in Peru, where political impeachment of President Pedro Castillo **p.17**). in December. Despite strong economic fundamentals, this source of instability has Finally, compared with the other five regions

led to a downgrade of Peru to B this guarter. Given the situation in Argentina, President Alberto Fernandez and the centre-left alliance Frente de Todos will face an uphill battle for re-election. Meanwhile, President Recep Tayyip Erdoğan will attempt to extend should also benefit in the second half of the his 20-year tenure as head of state in Turkey and, more importantly, retain a majority in Congress despite an unstable economic environment. Finally, on the Asian continent, the elections in Pakistan and Thailand will be hot spots to watch.

What conclusions can be drawn from the results of our sector risk assessments for this barometer?

There are three key developments in our Q4 2022 results. The first, as mentioned earlier in the article, is that there are few changes in our sector assessments compared with last year's Barometers (six upgrades compared with none in Q3 2022 and 10 downgrades compared with upgrades are back.

This reflects the relative improvement in our economic scenario outlined above. The upgrades are notably in the Middle East automotive sector, which we are upgrading in Saudi Arabia and the United Arab Emirates, where demand remains strong. In India, be exacerbated and will be a key theme in the upgrades are in line with the overall improvement in the country's economic situation, which has led to the upgrading of the country risk assessment. This improvement is illustrated by the upgrade (from very high Nigeria will decide on the succession of to high risk) of some cyclical sectors, such as construction and automotive.

the Democratic Republic of Congo. In Latin in two sectors previously considered resilient - ICT and pharmaceuticals - are experiencing difficulties. These two sectors combine the unrest is expected to continue following the highest number of downgrades (Tables from

for which we produce sector risk assessments. Western Europe is once again the region with the highest number of downgrades (5 out of 11 downgrades in total, **Table p.20**). While the near-term outlook appears less bleak, it is clearly not yet time for upgrades.

ceutical companies in Europe are becoming more pronounced, partly government finances

The various public health insurance systems on the continent are very similar and are funded by public entities (such as public agencies or «payers» in the industry's jargon). In the current less favourable economic environment, payers tend to put more pressure on pharmaceutical companies to lower the price of drugs, which

Chart 13: Profitability of European pharmaceutical companies by segment (EBITDA/Turnover, %)



Sources: Refinitiv Worldscope, Coface

is likely to reduce their profitability levels (Chart 13).

13

For instance, in the UK, an agreement between the government and the pharmaceutical industry introduced in 2019 requires pharmaceutical companies to pay 15% of their **The structural issues facing pharma-** revenues to the government if the overall drug bill of the UK's public health system (NHS) increases by more than 2%. Under the as a result of increasing pressure on agreement, UK drugmakers⁷ will have to pay almost GBP 3.3 billion to the government this year. Furthermore, last December, the government expanded the list of drugs covered by the tax.

> Pharmaceutical wholesalers are another segment of the pharmaceutical sector that we analyse. These companies are also likely



to suffer from increased price pressures from governments, in a context of higher fixed costs (storage, transport of goods). These are the reasons for the downgrades of the pharmaceutical sector in Austria, the UK and Italy **(Table p.20).**

ICT companies are «caught up» by the in both countries could suffer from this global economic situation...

Coface's sectoral analysis methodology for ICT includes different segments: telecommunications, media, a segment including computers, software and other IT equipment, and an electronics segment. Semiconductors are included in the electronics segment.

The equipment segments of ICT are being affected by the slowdown in global demand. This has led to the sector being downgraded to medium risk in South Korea and Japan. The production of electronic parts in Japan fell at the end of 2022 due to a significant drop in the production of electronic chips and this trend will intensify in the coming quarters. In Japan, companies insolvencies in the ICT sector rose by 16% in 2022 compared with the previous year. The situation is similar in South Korea, which has led to the downgrading of the ICT sectors in both countries.

...and remain at the heart of trade tensions between China and the US

2022 was marked by the adoption of various US laws aimed at both national security issues and curbing the development of advanced technologies in China (which had announced in 2018 its ambition to be the global leader in new technologies by 2025, fuelling trade tensions with the Trump administration). For example, the US administration prohibited its companies from selling advanced semiconductors to China last October. A month later, the US government banned the import of telecommunications and video surveillance equipment from China. In the long run, the telecommunications industry in both countries could suffer from this measure, given the interdependence of the two markets.

The ban on the sale of high-tech semiconductors to Chinese companies may hinder innovation in the country in the short and medium term. In the long-term, however, we believe that it will not prevent China from achieving its high-tech semiconductor development goals. For instance, several Chinese digital giants and state-owned research institutes have joined the RISC-V, a global consortium that provides open source technology for collaboration and access to knowledge of advanced semiconductor technologies. Moreover, China has been investing massively in research in this field (among others), via various funds, for many years. This funding is estimated to total over USD 150 billion between 2014 and 2030. When compared in annual terms, the level of investment by the Chinese authorities is roughly equivalent to US funding plans.

Indeed, China is not alone in its emphasis on funding research and production of high-tech semiconductors. The global competition is on. Last year, the US and the EU passed legislation to increase funding for semiconductor research and production on their soil and reduce their dependence on Asia in this area (Chips Act). The European plan provides for EUR 11 billion of investment by 2030 vs. 52.7 billion over 5 years for the US plan.



15



Country Risk Assessment Changes

AREA		Previous Assessment		Current Assessment
BURUNDI	8	E	7	D
GHANA	-	В	И	с
ΗΑΙΤΙ		D	И	E
INDIA	٢	С	7	в
PERU	•	A 4	Ы	в

BUSINESS DEFAULT RISK

















N Downgrade

Sector Risk Assessment Changes (Q4 2022)

REGIONAL SECTOR RISK ASSESSMENTS

	Asia- Pacific	Central & Eastern Europe	Latin America	Middle East & Turkey	North America	Western Europe
Agri-food						
Automotive						
Chemical						
Construction						
Energy						
ICT*						
Metals						
Paper						
Pharmaceuticals						
Retail						
Textile-Clothing						
Transport						
Wood						

ASIA-PACIFIC

	Asia-Pacific	Australia	China	India	Japan	South Korea
Agri-food						
Automotive				7		
Chemical						
Construction				7		
Energy						
ICT*				7		V N V
Metals						
Paper						
Pharmaceuticals						
Retail						
Textile-Clothing						
Transport						
Wood						





MIDDLE EAST & TURKEY





CENTRAL & EASTERN EUROPE

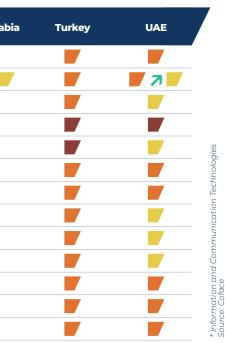
	M. East & Turkey	Israel	Saudi Ara
Agri-food			
Automotive			7
Chemical			
Construction			
Energy			
ICT*			
Metals			
Paper			
Pharmaceuticals			
Retail			
Textile-Clothing			
Transport			
Wood			

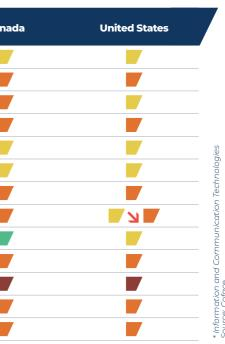
LATIN AMERICA

SINESS FAULT K		Latin America	Argentina	Brazil	Chile	Mexico
	Agri-food					
Risk	Automotive					X 7 X
	Chemical					
ım Risk	Construction					
Risk	Energy					
	ICT*					
ligh Risk	Metals					
de	Paper					
	Pharmaceuticals					
grade	Retail					
	Textile-Clothing					
	Transport					
	Wood					

NORTH AMERICA

	North America	Can
Agri-food		
Automotive		
Chemical		
Construction		
Energy		
ICT*		
Metals		
Paper	V V	
Pharmaceuticals		
Retail		
Textile-Clothing		
Transport		
Wood		







19

WESTERN EUROPE



OTHER COUNTRIES

		Russia	South Africa
BUSINESS DEFAULT RISK	Agri-food		
	Automotive		
	Chemical		
Low Risk	Construction		
Medium Risk	Energy		
	ICT*		
High Risk	Metals		
Very High Risk	Paper		
7	Pharmaceuticals		
Upgrade	Retail		
Downgrade	Textile-Clothing		
	Transport		
	Wood	—	

Decoding the WORLD ECONOMY 4^e quarter 2022

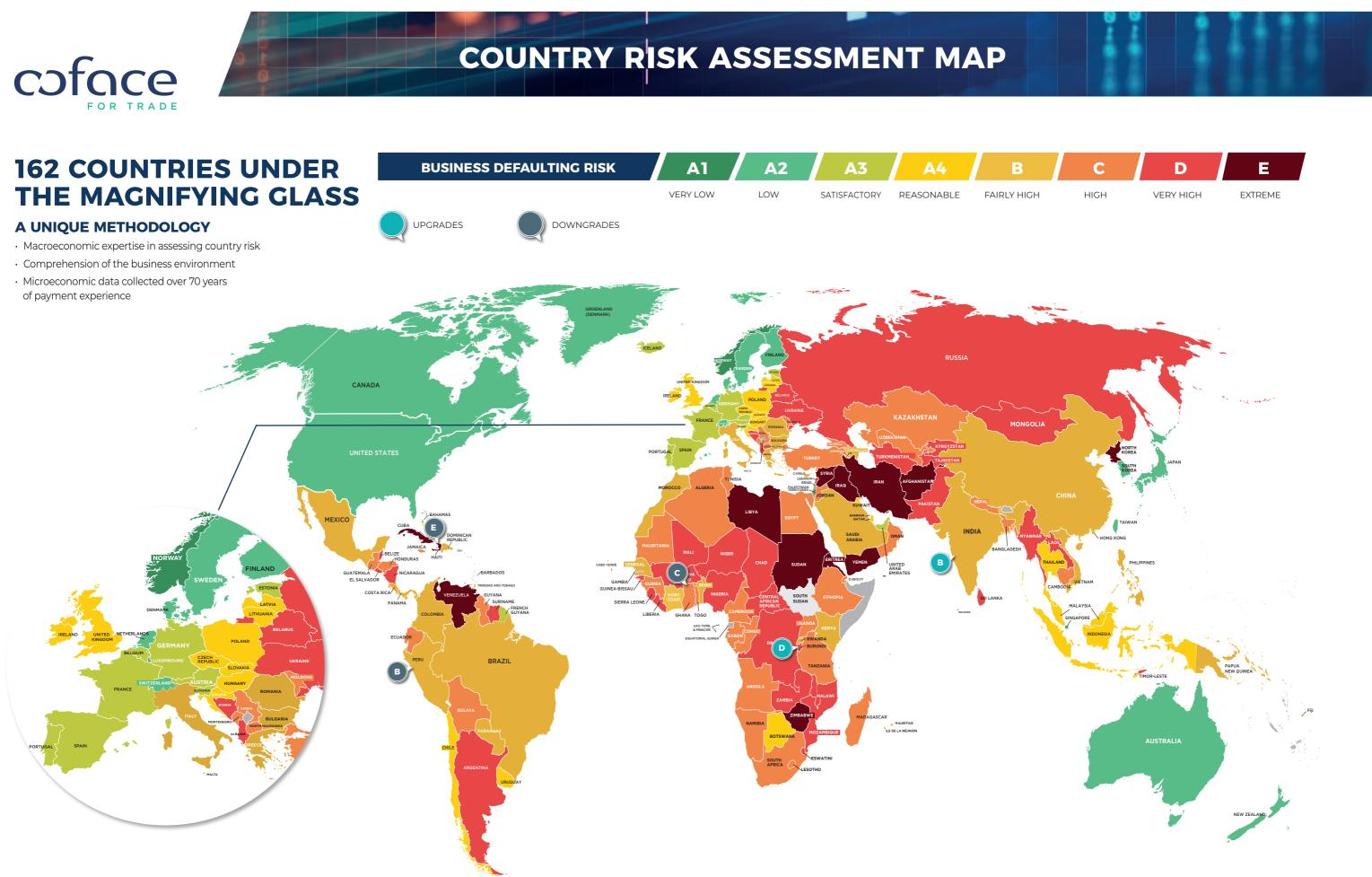
Find all our publications on www.coface.com

coface

FOR TRADE







SECTOR RISK ASSESSMENTS 4^e quarter 2022

WESTERN EUROPE

Î

 $\frac{1}{2}$

Ŧ

 $(\mathbf{+})$

Ð

Low

risk

risk

Medium

Very

High

risk

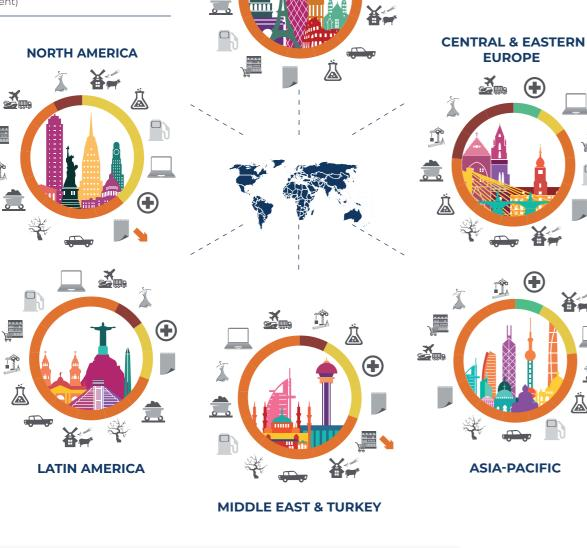
high risk

13 MAJOR SECTORS ASSESSED WORLDWIDE

Coface assessments are based on 70 years of Coface expertise

A methodology based on eight criteria, integrated in three main pillars: · Coface's expertise and payment experience data • External financial data forecasts (quantiles) · Other criteria (commodities prices forecasts, structural changes, Coface country risk assessment)

Î





COFACE GROUP ECONOMISTS

Jean-Christophe Caffet **Chief Economist** Paris, France

Sarah N'Sondé Head of Sector Analysis

Paris, France

Bruno De Moura Fernandes

Head of Macroeconomic Research Madrid, Spain

Ruben Nizard

Head of Political **Risk Analysis** Economist, North America Toronto, Canada

Bernard Aw Economist, Asia-Pacific Singapore

Christiane von Berg Economist, Northern Europe Belgium & Switzerland

Mainz, Germany

COUNTRY AND SECTOR RISKS BAROMETER 2023 COUNTRY RISK CONFERENCE SPECIAL (Q4 2022)

Dominique Fruchter Economist, Africa Paris, France

Erwan Madelénat Sector Economist and Data Scientist Paris, France

Grzegorz Sielewicz Economist, Central & Eastern Europe Warsaw, Poland

Khalid Aït-Yahia Senior Sector Economist and Statistician Paris, France

Simon Lacoume Sector Economist Paris. France

Aroni Chaudhuri Economist, Africa & Coordinator Paris, France

Marcos Carias Economist, Southern Europe Paris, France

Patricia Krause Economist, Latin America São Paulo, Brazil

Seltem lyigun Economist, Middle East & Turkey Istanbul, Turkey

Jonathan Steenberg Economist, United Kingdom & Ireland London, United Kingdom

Laurine Pividal Economist, Spain, Paris, France

DISCLAIMER

This document reflects the opinion of Coface's Economic Research Department, as of the date of its preparation and based on the information available; it may be modified at any time. The information, analyses and opinions contained herein have been prepared on the basis of multiple sources considered reliable and serious; however, Coface does not guarantee the accuracy, completeness or reality of the data contained in this document. The information, analyses and opinions are provided for information purposes only and are intended to supplement the information otherwise available to the reader. Coface publishes this document in good faith and on the basis of an obligation of means (understood to be reasonable commercial means) as to the accuracy, completeness and reality of the data. Coface shall not be liable for any damage (direct or indirect) or loss of any kind suffered by the reader as a result of the reader's use of the information, analyses and opinions. The reader is therefore solely responsible for the decisions and consequences of the decisions he or she makes on the basis of this document. This document and the analyses and opinions expressed herein are the exclusive property of Coface; the reader is authorised to consult or reproduce them for internal use only, provided that they are clearly marked with the name "Coface", that this paragraph is reproduced and that the data is not altered or modified. Any use, extraction, reproduction for public or commercial use is prohibited without Coface's prior consent. The reader is invited to refer to the legal notices on Coface's website: https://www.coface.com/Home/General-informations/Legal-Notice.

COFACE SA 1, place Costes et Bellonte

92270 Bois-Colombes France

www.coface.com

